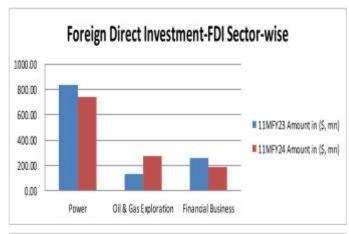


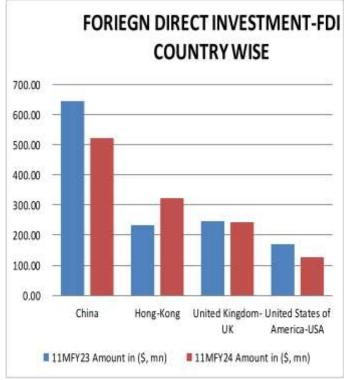
KEY PAKISTAN STATS & ECONOMIC INDICATORS Period Unit Figure Foreign Exchange-FX-Reserves FX-Reserves-WoW USD bri 14,414 14-Jun-24 USD bn 1.47 FE-25 Import Financing May, 2024 SBP Forward/Swap Position Apr. 2024 (20.51) Net International Reserves-NIR (EST) USD bn 14-Jun-24 Kerb USD/PKR-Buying/Selling Avg. Rate 25-Jun-24 RS 279.25 Real Effective Exchange Rate-REER Apr., 2024 Rs 104.51 Net Roshan Digital Account-ROA Sep 20 to 11MFY24 USD bin 1.39 Consumer Price Index-CPI Sensitive Price Index-SPI-WoW 20-Jun-24 bps 316.88 General Head Line CPI-YoY % 11.80 May, 2024 Core CPI-Non Food Non Energy- NFNE-May, 2024 17.00 Core CPI-Won Food Non Energy- NFNE-May, 2024 % 12.30 Urban-YoY Core CPI-20% Weighted Trimmed-Rural-May, 2024 8 10.60 Core CPI-20% Weighted Trimmed-Urban-May, 2024 % 11.00 Yoy General Head Line CPI-Rural-Yo'l May, 2024 8.20 General Head Line CPI-Urban-YoY % 14.30 May, 2024 General Head Line CPI-MoM May, 2024 % (3.20)Average CPI 11MFY24 24.92 % PAK CPI-YoY munus US CPI-YoY 11.80-3.40 % 8,40 Broad Money Supply-M2 Growth: MZ Growth-YoY 1 Jul 23 To 7 June 24 9.60 Net Govt. Sector Barrowing 1 Jul 23 To 7 June 24 Rs trn 5.24 GOVT. Borrowing for budgetary support 1 Jul 23 To 7 June 24 Rs trn 5.36 from SBP Private Sector Credit-PSC 1 Jul 23 To 7 June 24 Rs bn 111.89 Govt. Foreign Commercial Banks 10MFY24 USD bit 0.00 Policy Rate-PR SBP Policy Rate FY-24 YTD 8 20.50 19.50-21.50 5BP O/N REPO & Reserve REPO Rate Floor & Ceiting W SBP PR minus USD FED Fund Rate 15.00 20.50-5.50 8 1-Year KIBOR minus 1-Year UBOR 19.04-6.00 8 13.04 FX-Economic Data Foreign Direct livestment-FDI 11MFY-24 USD bm 1.73 Home Remittance 11MFY-24 27.093 Trade Bal-5/(D) 11MFY-24 USD bm (21.82)CAB-5/1D) 11MFY-24 (464.00) Special Convertible Rupee Account-SCRA SCRA-Cumulative inflow/(outflow) July 23 to date USD mn 428.87 SCRA-MTB+PIB inflow/(outflow) July 23 to date USD bn 304.86 Govt., Circular Debt & External Govt. Domestic Debt & Liabilities As at 31-3-2024 Rstm 43.91 External Debt 130,401 As at 31-3-2024 USD bin Central Govt. Debt (Domestic + External) As at 31-3-2024

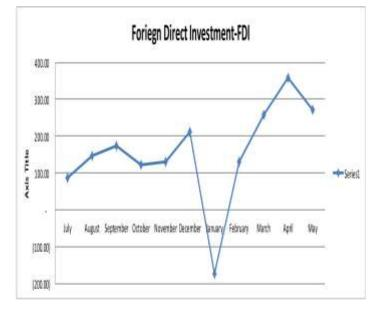
25th June 2024 DAILY MARKET REVIEW

ECONOMIC DATA

✓ Foreign Direct Investment-FDI for 11MFY24







Interbank READY Rates- 25-Jun-24 PKR-Rs						
Open	278.5	278.50		Last Day Close		
Close	278.5	278.50		278.62		
DAILY USD/PKR SWAP YIELDS-%						
PERIOD	SWAP	SWAP Chan		Implied		
1-Week	0.760	0.760 (0.2		100) 19.39%		
2-Week	1.565	.565 (0.0		-	19.91%	
1-Month	3.000	(0.	1000)	000) 18.14%		
2-Month	5.800	(0.1500)			17.99%	
3-Month	7.825	(0.2250		-	16.88%	
4-Month	9.900	(0.2500			16.37%	
5-Month	11.500		3000)		15.93%	
6-Month		13.150 (0.3			15.13%	
9-Month	olimbariosis	19.500		- 15.59%		
1-Year		24.500 - 14.64%				
MONEY Market- MM Over-Night- 25-Jun-24 O/N Rates-%						
Open	20.5	Last		Day		
High	20.6	20.60		Close-LDC		
Low	19.7	19.75		20.50		
Close 19.75						
KIBOR AND PKRV RATES (%) 24-Jun-24						
Tenor	KIBOF	KIBOR-%		PKRV Rates-%		
1-M	20.3	20.31		20.53		
3-M	19.9	19.96		20.17		
6-M	19.8	19.86		20.13		
12-M	19.0	19.01		19.03		
Pakis	an Invest	in Investment Bonds-PIB's				
22-May-24 25-Jun-24						
Period	Cut C	Cut Off Yields-%		%	Ask-%	
3-Yrs	16.64	16.6450		5	16.35	
5-Yrs	15.45	15.4500		0	15.30	
10-Yrs	14.29	14.2999		5	14.00	
15-yrs*	-	2		13.99		
20-yrs*	-	+3		13.97		
Market Treasury Bills-MTB						
C#22294	13-Jun-24		25	25-Jun-24		
Tenor	Cut (200	Bid-	%	Ask-%	
3-M	09/05/00	20.1498		5	20.10	
6-M	19.96	19.9693		0	19.80	
12-M	18.94	18.9489		0	18.85	
Note: * The secondary yields for 15 & 20- yrs Bonds are not available, so instead of leaving it blank, we inputed PKRV Rates.						